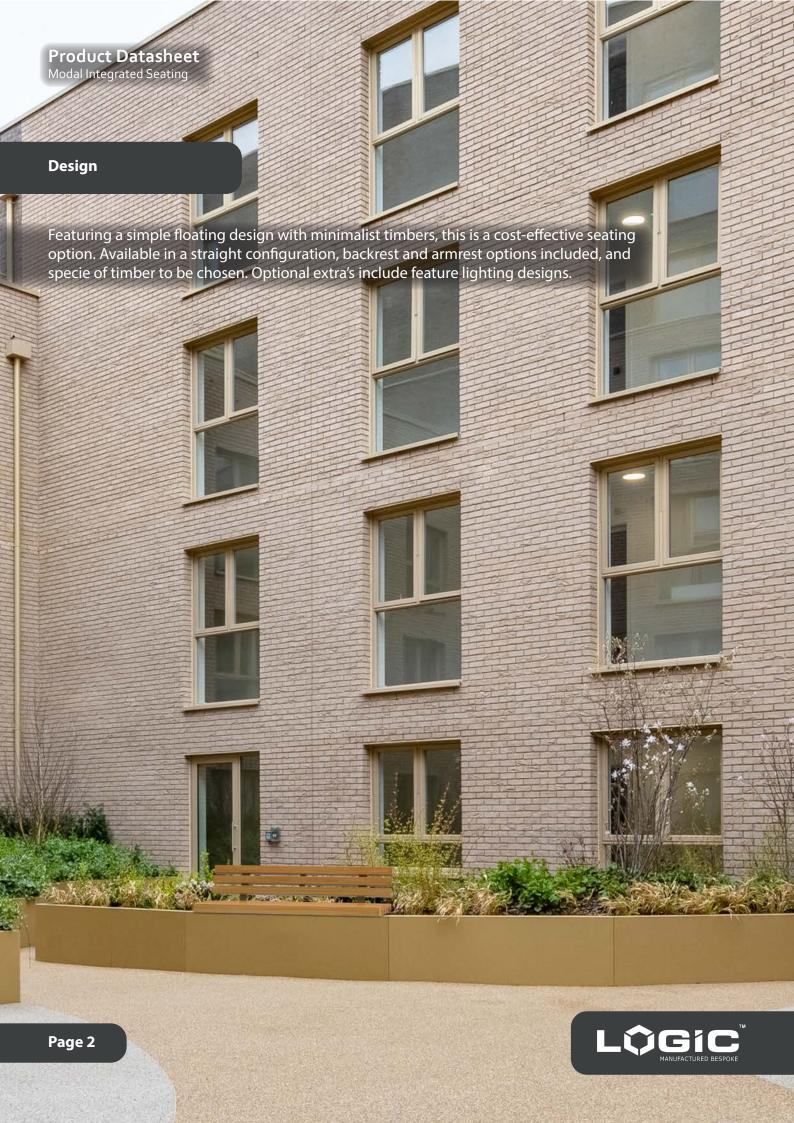


Modal Integrated Seating



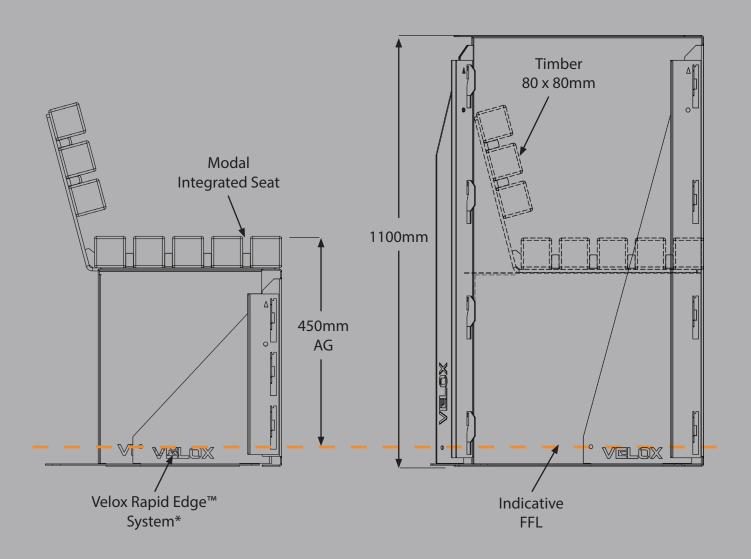


Modules

This design is available in all three of the standard seating lengths (1380mm, 1980mm, 2480mm). However custom lengths are available, for more information please contact Logic technical team.

Height

Integrated seating can be configured with any height of planter edge from 450mm - 1100mm



*Section shows fixing detail on Velox Rapid Edge, other options available.



Product Datasheet

Modal Integrated Seating


Configurations

This product style is available in straight modules, in both bench and seat configurations.

Straight Module



Bench Module



Seat Module





Product Datasheet

Modal Integrated Seating

Finishes

Many finishes are available with this design, we've list below the three most popular. However, there are other specialist finishes available, for more information on these please contact the Logic technical team.

Timber Species

Iroko

Material: Iroko - Genus Milicia

Finish: Natural Durability: Class 2 Country of Origin: Africa

Forest Type: Virgin Rain Forest



Douglas-Fir

Material: Douglas-Fir - Pseudotsuga Menziesii

Finish: Natural Durability: Class 3

Country of Origin: United Kingdom Forest Type: Plantation

Oak

Material: Oak - Quercus Robur

Finish: Natural Durability: Class 2

Country of Origin: United Kingdom

Forest Type: Plantation / Secondary Growth



As wood is a natural grown material, there will be variations in colour, grain structure, knots and moisture content. This all creates the beauty of this versatile material. Some timbers have a greater or lesser concentration of naturally occuring Quertannic acids, please refer to the O&M manual for handling of such.



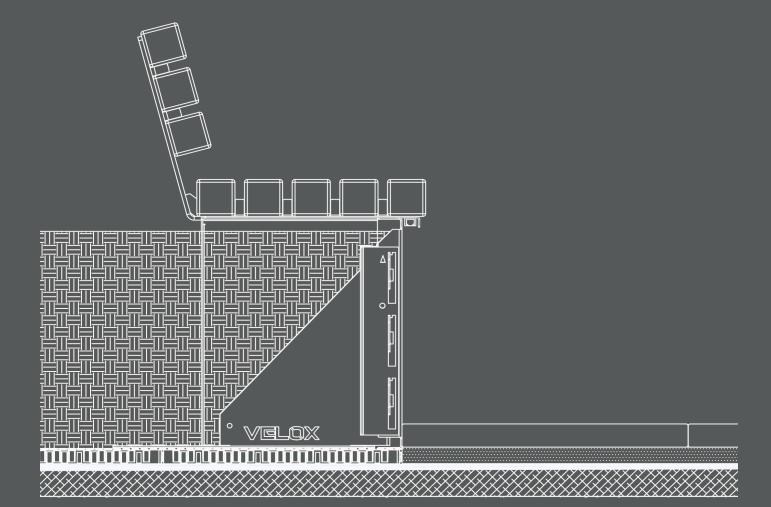
Product Datasheet

Modal Integrated Seating

Lighting

Whilst there is three lighting designs for planter edging, introducing integrated seating gives a fourth option.

Bench









Require assistance?

Call our specification team on 01642 373400

CONTACT

Email: specification@logic-bespoke.com

Phone: 01642 373400

Reference: Product Datasheet – Modal Integrated Seating 1.0